

- · CHAIN HOIST 4:1 REDUCED DRIVE
- · WALL-MOUNT

·INCLUDES: 1 PC OF 41B36 SPROCKET, 1" BORE

36" OF # 41 ROLLER CHAIN

26' OF HAND CHAIN 1 PC OF CHAIN KEEPER 1/4" SQUARE KEY



Product Code: GDP6004

· CHAIN HOIST 3:1 REDUCED DRIVE

·WALL OR TRACK MOUNTED

·INCLUDES: 1 PC OF 41B36 SPROCKET, 1" BORE

36" OF # 41 ROLLER CHAIN

26' OF HAND CHAIN 1 PC OF CHAIN KEEPER 1/4" SQUARE KEY



Product Code: GDP6005

· CHAIN HOIST 4:1 REDUCED DRIVE

· SHAFT-MOUNT

·INCLUDES:

1 PCS OF 41B60 SPROCKET,22" OF 41 ROLLER CHAIN 26' OF HAND CHAIN,1 PCS OF CHAIN KEEPER 2 PFS OF SHAFT COLLARS,1/4" SQUARE KEY 1 PCS OF WALL STABILIZER BRACKET REQUIREDS MINIMUM 3 3/8" CENTER LINE OFFET



Product Code: GDP6010
DEC: 4015 Chain Hoist
6 6:1 reduced drive
Wall mounted
Includes:
1)41B60 sprocket,1 Inch bore
2)48 Inch of #41 roller chain
3)26' of hand chain
4)Chain keeper
5)1/4 *1/4 1 3/8 square key



DEC:Rotary Joint
Include screw

Finish :black zinc plated



Product Code: GDP6006

DEC:Shaft Coupler

The coupler is made of cast Iron.

the coupler"""""s flanges are attached together

by three 3/8 inch bolt and nut.

Surface painted.



Product Code: GDP6001

- **PUSHER SPRINGS 15"**
- ·12 GAUGE BRACKET WITH MOUNTING SLOTS
- ·ZINC PLATED STEEL TOTAL LENGTH: 15".6" COMPRESSION
- · APPROX-COMPRESSION-10 LB/INCH
- · 2" DIAMETER RUBBER BUMPER
- ·INCLUDES 1 LEFT HAND AND 1 RIGHT HAND



Product Code: GDP6002

- · PUSHER SPRINGS 27"
- ·12 GAUGE BRACKET WITH MOUNTING SLOTS
- ZINC PLATED STEEL TOTAL LENGTH: 27".15" COMPRESSION
- APPROX-COMPRESSION-10 LB/INCH
- 2" DIAMETER RUBBER BUMPER
- INCLUDES 1 LEFT HAND AND 1 RIGHT HAND
- INCLUDES 1 LEFT HAND AND 1 RIGHT HAND BRACKET

Product Code: GDP6008



DEC:Small Size Pusher Spring
The is Provided with 2 Inch rubber stop for use small door pusher
Thickness:2.5mm
Finish:zinc plate



Product Code: GDP-Spring

DEC:Torsion springs



Product Code: 9003

DEC: Hollow Shaft tube with keyway



Product Code: 9002

DEC: Hollow Shaft tube



Product Code: GDP9001 DEC: Solid shaft





Product Code: GDP5001
DEC:Plastic Lock
handle lock with one word key



DEC:SWIVEL LATCH

· BRIGHT ZINC PLATED STEEL 12 GUAGE HANDLE



DEC:ROLLED GRIP LIFT HANDLE 5 1/4"
• BRIGHT ZINC PLATED 14 GAUGE STEEL



Product Code: GDP5006

DEC:ROLLED GRIP LIFT HANDLE 5 1/4"
• BRIGHT ZINC PLATED 14 GAUGE STEEL
• MOUNTING HOLES 5 1/2" ON CENTERS



Product Code: GDP5007

DEC:ROLLED GRIP LIFT HANDLE 5 1/4"


·BRIGHT ZINC PLATED 14 GAUGE STEEL

·MOUNTING HOLES 5 1/2" ON CENTERS



Product Code: GDP5008 DEC: INSIDE NYLON T HANDLE

- · PLASTIC INSERT
- · REINFORCED NYLON
- · MATTE BLACK FINISH



DEC:Keyway



Product Code: GDP5010


DEC: BRIGHT CHROME PLATED



Product Code: GDP3032

DEC:AUTO LATCH

- · BRIGHT ZINC PLATED STEEL AND SPRING
- ·13 GAUGE BASE PLATE
- ·11 GAUGE FLIPPER ARM
- · KEYHOLE SLOT FOR CABLE INSERTION AND ADJUSTMENT



Product Code: GDP5015

DEC:AUTO LATCH STRIKER

- · BRIGHT ZINC PLATED STEEL 14 GAUGE
- ·2 1/4" LONG SLOT FOR ADJUSTMENT
- **· DEEP NOTCH FOR POSITIVE ENGAGEMENT & SECURITY**




DEC:SWIVEL LATCH

- · BRIGHT ZINC PLATED STEEL 12 GUAGE HANDLE
- •14 GAUGE BASE PLATE
- · USE WITH AUTOLATCHES AND KEYED T HANDLES, USING EITHER CABLE OR CHAIN



Product Code: GDP5017-S
DEC:Residential Inside Slide Latch
Include cases,bar,spring and screws
Case:2mm steel. Bar:4mm steel
The center line of the fixing holes is 83mm
Finish: zinc plate



Product Code: GDP5017-B
DEC:Commercial Inside Slide Latch
Include cases,bar,spring and screws.
Case:1.5mm steel. Bar:4mm steel.
The center line of the fixing holes is 102mm.

Finish: zinc plate



Product Code: GDP5017-WB

DEC:Commercial Inside Slide Latch Include cases,bar,spring and screws. Case:1.5mm steel. Bar:4mm steel. The center line of the fixing holes is 102mm.

Finish: zinc plate



- · END STILE LATCH SPRING ACTUATED INSIDE LOCK ASSEMBLY
- ·7 1/2" LOCK BAR WITH 2 1/8" THROW
- **· BRIGHT ZINC PLATED STEEL**
- ·USE WITH KEYED LOCK HANDLE ASSEMBLY, PART DM 3055
- ·SUITABLE FOR USE WITH LOCKBARS, OR END STILE MOUNTING
- · FITS ANY OUTSIDE LOCK HANDLE WITH 2 3/4" CENTER LINE



Product Code: GDP5021

- · KEYED T HANDLE, BRIGHT CHROME FINISH
- ·1 3/16" LONG BLIND MOUNT POSTS FOR 1 3/8" THICK DOORS
- · ZINC PLATED 5/16" SQUARE X 3 3/4" LONG SHAFTS 90 DEGREE ROTATION
- ·INCLUDES # 10 24 X 1/2" PHILLIPS HEAD MOUNTING SCREWS
- ·INCLUDES SHAFT CLIP.100 DIFFERENT KEY CHANGES AVALIABLE
- ·FITS DOORS FROM 1 3/8" 2" THICK (REQUIRE OPTIONAL SPACERS & FASTERNER)



Product Code: GDP5022

- · KEYED T HANDLE
- ·1 13/16" LONG BLIND MOUNT POSTS FOR 2" THICK DOORS
- **· BRIGHT CHROME FINISH**
- · ZINC PLATED 5/16" SQUARE X 4 1/4" LONG SHAFT, 360 DEGREE ROTATION
- ·INCLUDES # 10 24 X 3/4" PHILLIPS HEAD MOUNTING SCREWS
- ·INCLUDES SHAFT CLIP,100 DIFFERENT KEY CHANGES



Product Code: GDP5023

·HANDLE, KEYED T - OUTSIDE MOUNTING - NO POSTS



BRIGHT CHROME PLATED, INC. LOCK AND 2 KEYS



Product Code: GDP5025

- **· DUMMY T HANDLE SET BRIGHT CHROME FINISH**
- · COMPLETE WITH INSIDE AND OUTSIDE HANDLES
- ·INCLUDES ALL REQUIRED MOUNTING HARDWARES
- · ZINC PLATED 5/16" SQUARE X 3" LONG SHAFT EXTENSION WITH OUTSIDE ESCUTCHEON ATTACHED #8 MOUNTING **SCREWS**
- ·WITH FIT UP TO AN AND INCLUDING 2" THICK DOORS



Product Code: GDP5026

BRIGHT CHROME PLATED, INC. LOCK AND 2 KEYS





Product Code: GDP5027

BRIGHT CHROME PLATED



Product Code: GDP5028
BRIGHT CHROME PLATED



Product Code: GDP5031
BRIGHT CHROME PLATED



- ·INSIZE RELEASE HANDLE
- ·BRIGHT ZINC PLATED STEEL 12 GUAGE
- · HANDLE FITTED WITH BLACK PLASTIC GRIP
- ·USE WITH AUTOLATCHES AND KEYED T HANDLES, USING EITHER CABLE OR CHAIN



Product Code: GDP5030

- · DEADBOLT STEEL CASE
- · 100 KEY CHANGES AVAILABLE
- · ZINC PLAED STEEL CASE
- · COMPLETE WITH REQUIRED MOUNTING HARDWARE
- QUALITY 5 PIN TUMBLER RIM CYLINDER, WITH 2 KEYS
- ·FOR USE ON DOORS UP TO 2" THICK
- · MASTER KEYING AVAILABLE USE PART # HD3101
- ·MAX AVAILABLE KEY CODES (25)



- · DEAD BOLT DIECAST CASE
- · 100 KEY CODES AVAILABLE
- · POWDER COATED ZINC CASE
- · COMPLETE WITH REQUIRED MOUNTING HARDWARE
- **QUALITY 5 PIN TUMBLER RIM CYLINDER WITH 2 KEYS**
- ·FOR USE ON DOORS UP TO 2" THICK



Product Code: GDP5020

- ·INSIDE NYLON T HANDLE
- ·PLASTIC INSERT
- · REINFORCED NYLON
- ·MATTE BLACK FINISH
- ·USE WITH AUTO LATCHES AND KEYED T HANDLES, USING EITHER CABLE OR CHAIN

